Harwood 157 Shopping Center

1001 W. Harwood Road, Euless TX 76039

Saul Waranch Broker (214) 526-5800 swaranch@sfwaranch.com

Donut Palace

Million Barrier

Jeff Lewin Head of Brokerage (214) 336-7715 jlewin@sfwaranch.com

Paul Von Gontard

Agent (314) 956-7788 paulv@sfwaranch.com



CORNER STOR

HIGHLIGHTS

- Second generation space available in developed area.
- Excellent visibility and access
- Good demographics
- Ample parking



Suite	Tenant	Floor	Square Feet	Rent Per SF (Annual)	Lease Type	Notes
1001	AVAILABLE	Ground	1,381	\$18	Retail	Previously a donut bakery
1005	AVAILABLE	Ground	900	\$18	Retail	Perfect for a small office use
1007	RazorsEdge Barbershop	Ground	1070		Retail	Successful local barbershop
1009	Harwood Corner Store	Ground	1,084		Retail	Well stocked convenience store



POPULATION

1.00 MILE	3.00 MILE	5.00 MILE
14,723	115,671	214,762



AVERAGE HOUSEHOLD INCOME

1.00 MILE	3.00 MILE	5.00 MILE
\$90,954	\$96,896	\$98,812



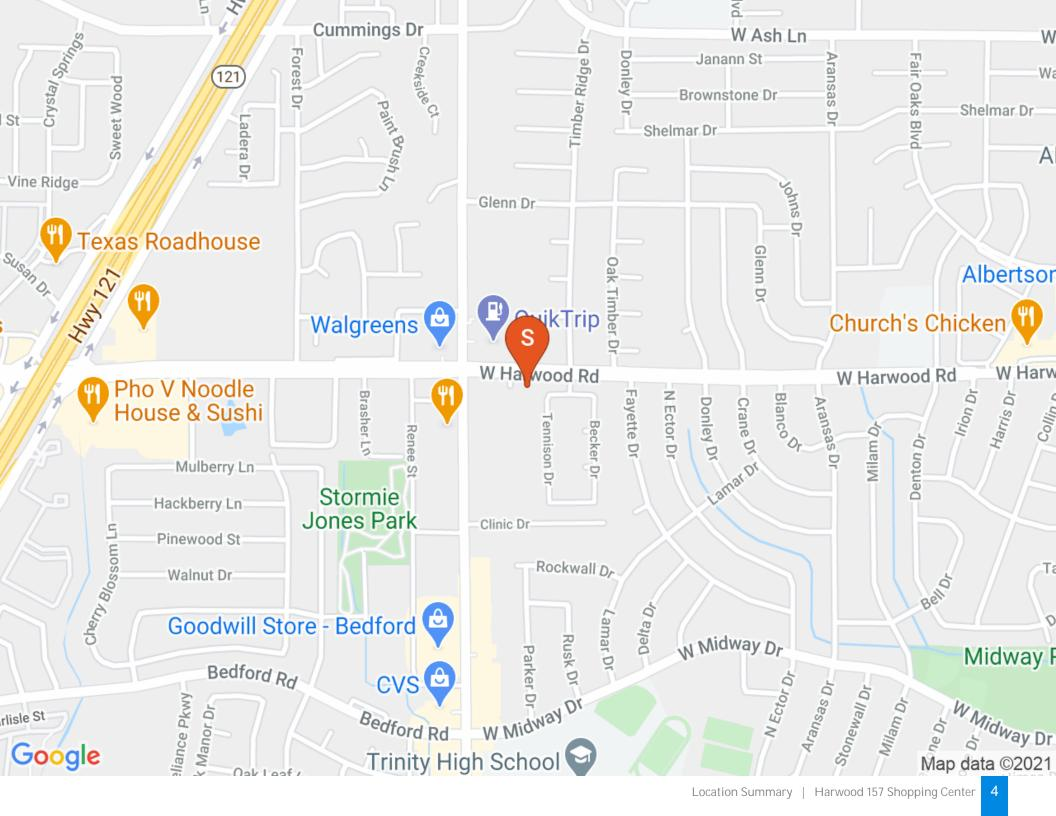
NUMBER OF HOUSEHOLDS

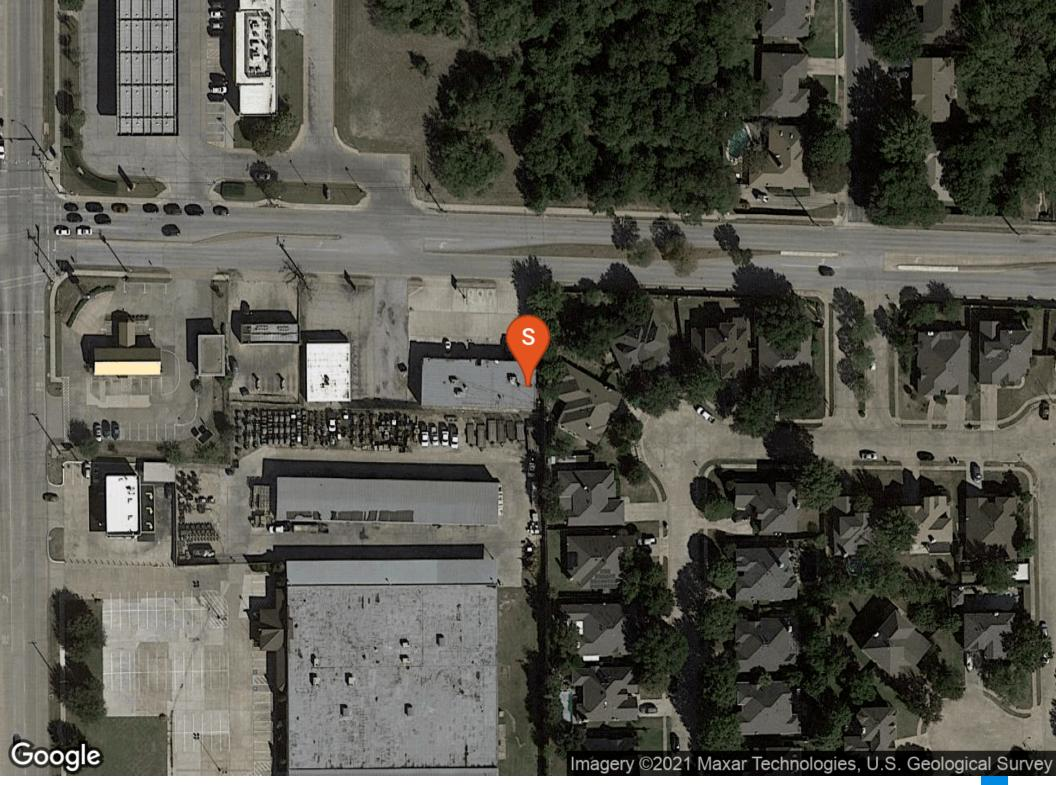
1.00 MILE	3.00 MILE	5.00 MILE
5,885	48,664	90,012

PROPERTY FEATURES

CURRENT OCCUPANCY	51.00 %
TOTAL TENANTS	2
BUILDING SF	4,435
ZONING TYPE	Community Retail
NUMBER OF STORIES	One
NUMBER OF BUILDINGS	One
NUMBER OF PARKING SPACES	Ample







POPULATION	1 MILE	3 MILE	5 MILE	HOUSEHOLDS
2000 Population	12,973	90,837	175,830	2000 Total Housing
2010 Population	13,672	100,015	188,111	2010 Total Households
2020 Population	14,723	115,671	214,762	2020 Total Households
2025 Population	15,165	122,055	227,673	2025 Total Households
2020 African American	1,223	14,420	28,864	2020 Average Household Size
2020 American Indian	93	609	1,197	2000 Owner Occupied Housing
2020 Asian	1,444	13,743	20,076	2000 Renter Occupied Housing
2020 Hispanic	3,306	21,007	42,693	2020 Owner Occupied Housing
2020 Other Race	1,145	6,646	15,449	2020 Renter Occupied Housing
2020 White	9,786	74,094	138,993	2020 Vacant Housing
2020 Multiracial	630	4,481	8,159	2020 Total Housing
2020-2025: Population: Growth Rate	2.95 %	5.40 %	5.85 %	2025 Owner Occupied Housing
				2025 Renter Occupied Housing
020 HOUSEHOLD INCOME	1 MILE	3 MILE	5 MILE	2025 Vacant Housing
ess than \$15,000	356	2,569	5,181	2025 Total Housing
515,000-\$24,999	379	3,277	6,175	2020-2025: Households: Growth Rate
\$25,000-\$34,999	356	4,195	8,192	
\$35,000-\$49,999	783	6,259	11,846	
\$50,000-\$74,999	1,060	9,038	16,462	
\$75,000-\$99,999	928	6,758	11,079	
\$100,000-\$149,999	1,222	8,809	15,595	
\$150,000-\$199,999	472	3,973	7,297	
\$200,000 or greater	329	3,785	8,185	
Vedian HH Income	\$75,165	\$71,178	\$69,202	
Average HH Income	\$90,954	\$96,896	\$98,812	

1 MILE

5,118

5,521

5,885

6,045

2.50

3,039

1,932

3,650

2,235

148

6,033

3,732

2,313

143

6,188

2.70 %

3 MILE

39,858

42,777

48,664

51,119

2.37

19,037

19,124

23,545

25,119

2,467

51,131

24,355

26,764

2,480

53,599

4.95 %

5 MILE

76,814

79,327

90,012

95,420

36,812

36,574

44,081

45,931

5,017

95,029

46,804

48,616

5,036

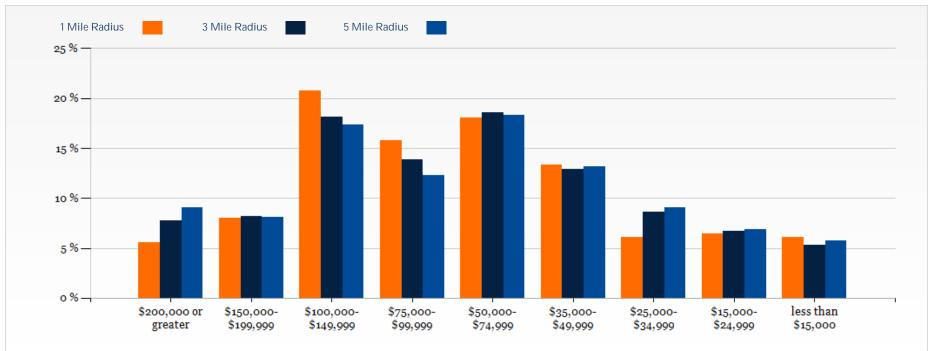
100,456

5.85 %

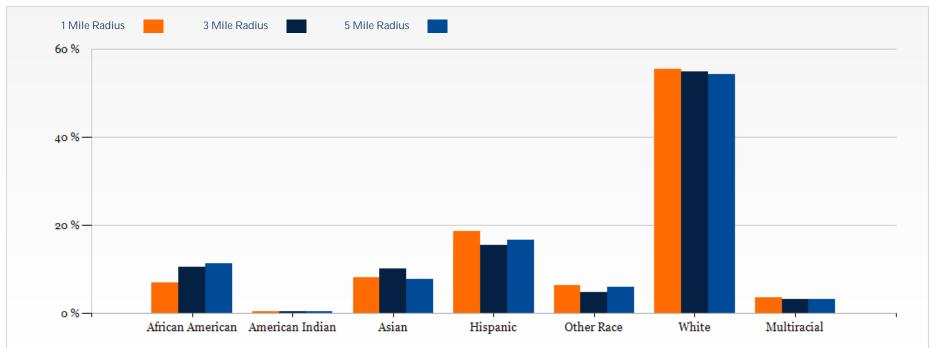
2.38

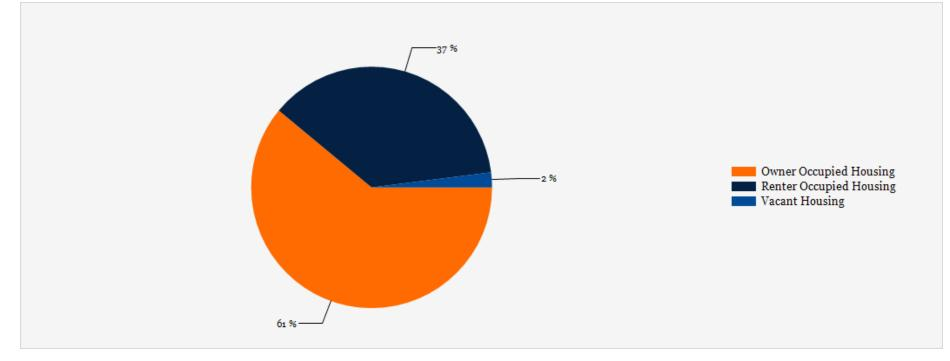
2020 POPULATION BY AGE	1 MILE	3 MILE	5 MILE	2025 POPULATION BY AGE	1 MILE	3 MILE	5 MILE
2020 Population Age 30-34	980	8,168	15,432	2025 Population Age 30-34	1,114	9,245	17,328
2020 Population Age 35-39	1,082	8,429	15,107	2025 Population Age 35-39	1,010	8,362	15,567
2020 Population Age 40-44	979	7,702	13,703	2025 Population Age 40-44	1,024	8,461	15,102
2020 Population Age 45-49	928	7,893	14,258	2025 Population Age 45-49	948	7,857	14,113
2020 Population Age 50-54	981	8,119	14,829	2025 Population Age 50-54	925	7,833	14,188
2020 Population Age 55-59	1,052	8,352	15,365	2025 Population Age 55-59	931	7,788	14,258
2020 Population Age 60-64	998	7,427	13,617	2025 Population Age 60-64	998	7,775	14,561
2020 Population Age 65-69	835	5,916	11,017	2025 Population Age 65-69	920	6,904	12,750
2020 Population Age 70-74	674	4,440	8,372	2025 Population Age 70-74	739	5,361	10,106
2020 Population Age 75-79	373	2,565	5,064	2025 Population Age 75-79	562	3,827	7,260
2020 Population Age 80-84	213	1,578	3,000	2025 Population Age 80-84	284	2,078	4,032
2020 Population Age 85+	158	1,522	2,800	2025 Population Age 85+	192	1,780	3,268
2020 Population Age 18+	11,530	91,648	169,756	2025 Population Age 18+	11,961	97,254	181,052
2020 Median Age	39	39	38	2025 Median Age	40	39	39
2020 INCOME BY AGE	1 MILE	3 MILE	5 MILE	2025 INCOME BY AGE	1 MILE	3 MILE	5 MILE
Median Household Income 25-34	\$69,131	\$60,846	\$58,052	Median Household Income 25-34	\$75,962	\$66,151	\$61,820
Average Household Income 25-34	\$82,285	\$76,944	\$76,586	Average Household Income 25-34	\$89,308	\$84,278	\$83,127
Median Household Income 35-44	\$86,121	\$75,804	\$71,105	Median Household Income 35-44	\$96,509	\$81,204	\$77,379
Average Household Income 35-44	\$96,152	\$97,839	\$97,707	Average Household Income 35-44	\$106,690	\$107,707	\$108,082
Median Household Income 45-54	\$91,592	\$92,102	\$91,733	Median Household Income 45-54	\$100,260	\$97,868	\$94,985
Average Household Income 45-54	\$108,895	\$119,898	\$123,504	Average Household Income 45-54	\$119,689	\$129,327	\$130,594
Median Household Income 55-64	\$81,146	\$86,035	\$89,955	Median Household Income 55-64	\$87,742	\$89,945	\$92,979
Average Household Income 55-64	\$98,749	\$117,580	\$123,569	Average Household Income 55-64	\$110,004	\$126,740	\$132,466
Median Household Income 65-74	\$69,405	\$69,647	\$71,329	Median Household Income 65-74	\$75,549	\$75,152	\$76,652
Average Household Income 65-74	\$84,748	\$92,824	\$97,157	Average Household Income 65-74	\$93,621	\$103,855	\$108,905
Average Household Income 75+	\$61,263	\$63,528	\$68,974	Average Household Income 75+	\$67,861	\$70,917	\$78,074

2020 Household Income

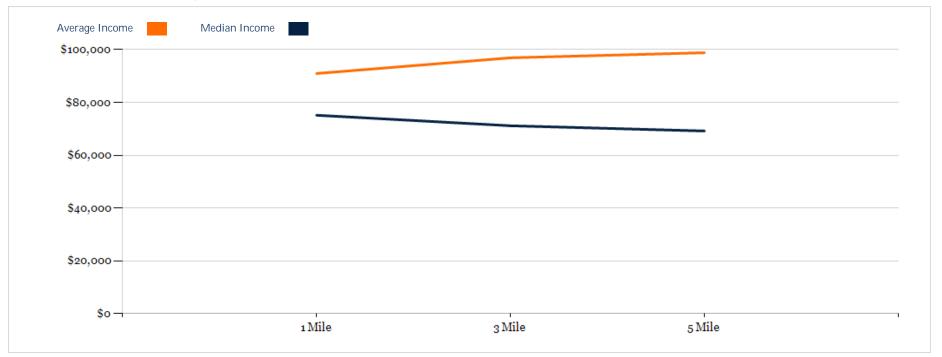


2020 Population by Race





2020 Household Income Average and Median



Harwood 157 Shopping Center

CONFIDENTIALITY and DISCLAIMER

The information contained in the following offering memorandum is proprietary and strictly confidential. It is intended to be reviewed only by the party receiving it from The S.F. Waranch Company and it should not be made available to any other person or entity without the written consent of The S.F. Waranch Company.

By taking possession of and reviewing the information contained herein the recipient agrees to hold and treat all such information in the strictest confidence. The recipient further agrees that recipient will not photocopy or duplicate any part of the offering memorandum. If you have no interest in the subject property, please promptly return this offering memorandum to The S.F. Waranch Company. This offering memorandum has been prepared to provide summary, unverified financial and physical information to prospective purchasers, and to establish only a preliminary level of interest in the subject property.

The information contained herein is not a substitute for a thorough due diligence investigation. The S.F. Waranch Company has not made any investigation, and makes no warranty or representation with respect to the income or expenses for the subject property, the future projected financial performance of the property, the size and square footage of the property and improvements, the presence or absence of contaminating substances, PCBs or asbestos, the compliance with local, state and federal regulations, the physical condition of the improvements thereon, or financial condition or business prospects of any tenant, or any tenant's plans or intentions to continue its occupancy of the subject property.

The information contained in this offering memorandum has been obtained from sources we believe reliable; however, The S.F. Waranch Company has not verified, and will not verify, any of the information contained herein, nor has The S.F. Waranch Company conducted any investigation regarding these matters and makes no warranty or representation whatsoever regarding the accuracy or completeness of the information provided. All potential buyers must take appropriate measures to verify all of the information set forth herein. Prospective buyers shall be responsible for their costs and expenses of investigating the subject property.

Exclusively Marketed by:

Saul Waranch Broker (214) 526-5800 swaranch@sfwaranch.com Jeff Lewin Head of Brokerage (214) 336-7715 jlewin@sfwaranch.com Paul Von Gontard Agent (314) 956-7788 paulv@sfwaranch.com

